

Spec No.: DL-484WC50E-1W80 Rev No.: V.2 Date: Jun./15/2006 Page: 1 OF 9
HONGKONG DOUBLE LIGHT ELECTRONICS TECHNOLOGY CO.,LIMITED www.doublelight.com.cn

#### Features:

- 1. 4.80mm diameter package.
- 2. Viewing angle=80°.
- 3. High efficiency.
- 4. Reliable and robust.
- 5. Emission color: X=0.33, y=0.34.
- 6. Industrial standard footprint.
- 7. The product itself will remain within RoHS compliant version.

#### Descriptions:

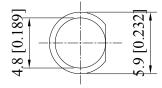
- 1. The series is specially designed for applications requiring higher brightness.
- 2. The white LED which was fabricated using a blue LED and a phosphor, and the phosphor is excited by blue light and emits yellow fluorescence. The mixture of blue light and yellow light results in white emission.
- 3. Utilizing advanced InGaN chip technology.

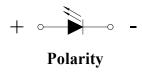
## **♦** Applications:

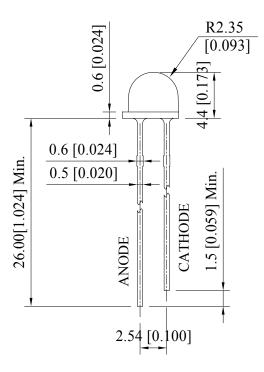
- 1. QA equipment.
- 2. Backlighting of LCD.
- 3. Automotive equipment.
- 4. Replacement of conventional light bulbs and fluorescent lamps.
- 5. Indoor and out door displays, etc.

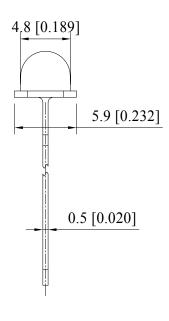
Spec No.: DL-484WC50E-1W80 Rev No.: V.2 Date: Jun./15/2006 Page: 2 OF 9
HONGKONG DOUBLE LIGHT ELECTRONICS TECHNOLOGY CO.,LIMITED www.doublelight.com.cn

## ◆ Package Dimension:









Part No.	Chip Material	Lens Color	Source Color
DL-484WC50E-1W80	InGaN	Water Clear	White

#### Notes:

- 1. All dimensions are in millimeters (inches).
- 2. Tolerance is ± 0.25mm (.010") unless otherwise noted.
- 3. Protruded resin under flange is 1.00mm (.039") max.

Spec No.: DL-484WC50E-1W80 Rev No.: V.2 Date: Jun./15/2006 HONGKONG DOUBLE LIGHT ELECTRONICS TECHNOLOGY CO.,LIMITED

Page: 3 OF 9 www.doublelight.com.cn

## lacktriangle Absolute Maximum Ratings at Ta=25 $^{\circ}$ C

Parameters	Symbol	Max.	Unit
Power Dissipation	PD	95	mW
Peak Forward Current (1/10 Duty Cycle, 0.1ms Pulse Width)	IFP	100	mA
Forward Current	IF	25	mA
Reverse Voltage	VR	5	V
Electrostatic Discharge (HBM)	ESD	1000	V
Operating Temperature Range	Topr	-40°C to +80°C	
Storage Temperature Range	Tstg	-40°C to +85°C	
Lead Soldering Temperature [4mm (.157") From Body]	Tsld	260°C for 5 Seconds	

#### Notes:

- 1. Proper current derating must be observed to maintain junction temperature below the maximum.
- 2. LEDs are not designed to be driven in reserve bias.

### Electrical Optical Characteristics at Ta=25℃

Parameters	Symbol	Min.	Тур.	Max.	Unit	Test Condition	
Luminous Intensity	IV	2000	2500		mcd	IF=20mA (Note 1)	
Viewing Angle	2θ <sub>1/2</sub>		80		Deg	IF=20mA (Note 2)	
Chromaticity Coordinates	х		0.33			IF=20mA (Note 3)	
	У		0.34				
Color Temperature	ССТ	4,500	5,000	5500	K	IF=20mA	
Forward Voltage	VF	3.0	3.3	4.0	V	IF=20mA	
Reverse Current	IR			10	μΑ	V <sub>R</sub> =5V	

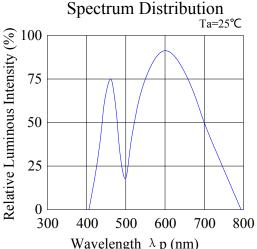
#### Notes:

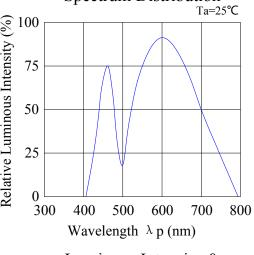
- 1. Luminous Intensity Measurement allowance is ± 10%.
- 2.  $\theta$ 1/2 is the off-axis angle at which the luminous intensity is half the axial luminous intensity.
- 3. It use many parameters that correspond to the CIE 1931 2°. X, Y, and Z are CIE 1931 2° values of Red, Green and Blue content of the measurement.

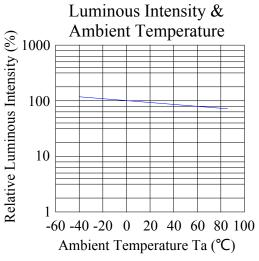
Spec No.: DL-484WC50E-1W80 Rev No.: V.2 Date: Jun./15/2006 Page: 4 OF 9
HONGKONG DOUBLE LIGHT ELECTRONICS TECHNOLOGY CO.,LIMITED www.doublelight.com.cn

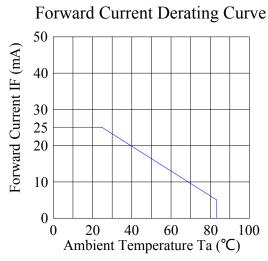
## **Typical Electrical / Optical Characteristics Curves**

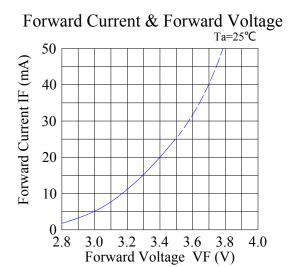
(25°C Ambient Temperature Unless Otherwise Noted)

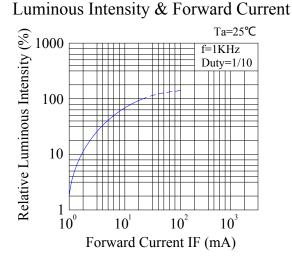


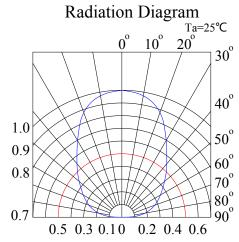




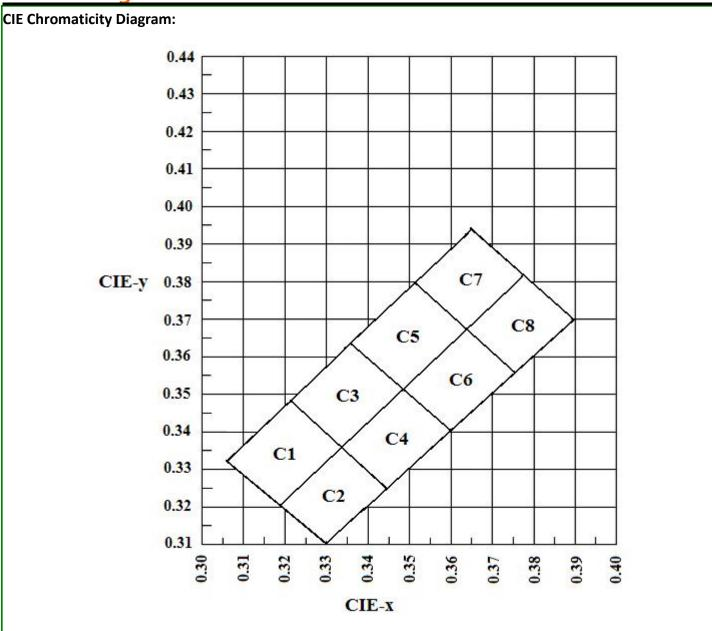








Spec No.: DL-484WC50E-1W80 Rev No.: V.2 Date: Jun./15/2006 Page: 5 OF 9 HONGKONG DOUBLE LIGHT ELECTRONICS TECHNOLOGY CO.,LIMITED www.doublelight.com.cn



Spec No.: DL-484WC50E-1W80 Rev No.: V.2 Date: Jun./15/2006 Page: 6 OF 9
HONGKONG DOUBLE LIGHT ELECTRONICS TECHNOLOGY CO.,LIMITED www.doublelight.com.cn

# Chromaticity Coordinates Specifications for Bin Rank

(IF=20mA, Ta=25 °C)

Color	Group	Chromaticity Coordinate Group				
E.J.	F. III	Х	0.3070	0.3670	0.3900	0.3300
	Full	Υ	0.3330	0.3930	0.3700	0.3100
	C1	Х	0.3070	0.3220	0.3340	0.3190
	CI	Υ	0.3330	0.3480	0.3360	0.3220
	C2	Х	0.3190	0.3340	0.3450	0.3300
	CZ	Υ	0.3220	0.3360	0.3250	0.3100
	C3	Х	0.3220	0.3370	0.3490	0.3340
	CS	Υ	0.3480	0.3630	0.3520	0.3360
White	White C4	Х	0.3340	0.3490	0.3600	0.3450
vviiite		Υ	0.3360	0.3520	0.3400	0.3250
	CE	Х	0.3370	0.3520	0.3630	0.3490
	C5	Υ	0.3630	0.3780	0.3670	0.3520
	C6	Х	0.3490	0.3630	0.3750	0.3600
Co	Co	Υ	0.3520	0.3670	0.3780	0.3630
	С7	Х	0.3520	0.3670	0.3780	0.3630
		Υ	0.3780	0.3930	0.3820	0.3670
	Co	Х	0.3630	0.3780	0.3900	0.3750
	C8	Y	0.3670	0.3820	0.3700	0.3550

#### Notes:

- 1. Color coordinates measurement allowance is ± 0.01.
- 2. One delivery will include up to two consecutive color ranks and three luminous intensity ranks of the products the quantity-ratio of the ranks is decided by **Double Light**

Spec No.: DL-484WC50E-1W80 Rev No.: V.2 Date: Jun./15/2006 Page: 7 OF 9
HONGKONG DOUBLE LIGHT ELECTRONICS TECHNOLOGY CO.,LIMITED www.doublelight.com.cn

# **♦** Reliability Test Items And Conditions:

The reliability of products shall be satisfied with items listed below:

Confidence level: 90%. LTPD: 10%.

## 1) Test Items and Results:

Test Item	Standard Test Method	Test Conditions	Note	Number of Damaged
Resistance to Soldering Heat	JEITA ED-4701 300 302	Tsld=260±5℃, 10sec 3mm from the base of the epoxy bulb	1 time	0/100
Solder ability	JEITA ED-4701 300 303	Tsld=235±5℃, 5sec (using flux)	1time over 95%	0/100
Thermal Shock	JEITA ED-4701 300 307	0°C~100°C 15sec, 15sec	100 cycles	0/100
Temperature Cycle	JEITA ED-4701 100 105	-40℃~25℃~100℃~25℃ 30min,5min,30min,5min	100 cycles	0/100
Moisture Resistance Cycle	JEITA ED-4701 200 203	25℃~65℃~-10℃ 90%RH 24hrs/1cycle	10 cycles	0/100
High Temperature Storage	JEITA ED-4701 200 201	Ta=100°C	1000hrs	0/100
Terminal Strength (Pull test)	JEITA ED-4701 400 401	Load 10N (1kgf) 10±1sec	No noticeable damage	0/100
Terminal Strength (bending test)	JEITA ED-4701 400 401	Load 5N (0.5kgf) 0°~90°~0° bend 2 times	No noticeable damage	0/100
Temperature Humidity Storage	JEITA ED-4701 100 103	Ta=60˚ℂ , RH=90%	1000hrs	0/100
Low Temperature Storage	JEITA ED-4701 200 202	Ta=-40°C	1000hrs	0/100
Steady State Operating Life		Ta=25℃, IF=20mA	1000hrs	0/100
Steady State Operating Life of High Humidity Heat		Ta=60℃, RH=90%, IF=20mA	500hrs	0/100
Steady State Operating Life of Low Temperature		Ta=-30℃, IF=30mA	1000hrs	0/100

## 2) Criteria for Judging the Damage:

ltom	Cumbal	Tost Conditions	Criteria for Judgment		
ltem	Symbol	Test Conditions	Min	Max	
Forward Voltage	VF	IF=20mA		F.V.*)×1.1	
Reverse Current	IR	VR=5V		F.V.*)×2.0	
Luminous Intensity	IV	IF=20mA	F.V.*)×0.7		

<sup>\*)</sup> F.V.: First Value.

Spec No.: DL-484WC50E-1W80 Rev No.: V.2 Date: Jun./15/2006 Page: 8 OF 9
HONGKONG DOUBLE LIGHT ELECTRONICS TECHNOLOGY CO.,LIMITED www.doublelight.com.cn

### Please read the following notes before using the product:

1. Over-current-proof

Customer must apply resistors for protection, otherwise slight voltage shift will cause big current change (Burn out will happen).

- 2. Storage
  - 2.1 Do not open moisture proof bag before the products are ready to use.
  - 2.2 Before opening the package, the LEDs should be kept at  $30^{\circ}$ C or less and 90%RH or less.
  - 2.3 The LEDs should be used within a year.
  - 2.4 After opening the package, the LEDs should be kept at  $30^{\circ}$ C or less and 70%RH or less.
  - 2.5 The LEDs should be used within 168 hours (7 days) after opening the package.
- 3. Soldering Condition
  - 3.1 Pb-free solder temperature profile
  - 3.2 Reflow soldering should not be done more than two times.
  - 3.3 When soldering, do not put stress on the LEDs during heating.
  - 3.4 After soldering, do not warp the circuit board.
- 4. Soldering Iron

Each terminal is to go to the tip of soldering iron temperature less than 260°C for 5 seconds within once in less than the soldering iron capacity 25W. Leave two seconds and more intervals, and do soldering of each terminal. Be careful because the damage of the product is often started at the time of the hand solder.

Repairing

Repair should not be done after the LEDs have been soldered. When repairing is unavoidable, a double-head soldering iron should be used. It should be confirmed beforehand whether the characteristics of the LEDs will or will not be damaged by repairing.

6. Caution in ESD

Static Electricity and surge damages the LED. It is recommended to use a wrist band or anti-electrostatic glove when handling the LED. All devices equipment and machinery must be properly grounded.

Spec No.: DL-484WC50E-1W80 Rev No.: V.2 Date: Jun./15/2006 Page: 9 OF 9
HONGKONG DOUBLE LIGHT ELECTRONICS TECHNOLOGY CO.,LIMITED www.doublelight.com.cn